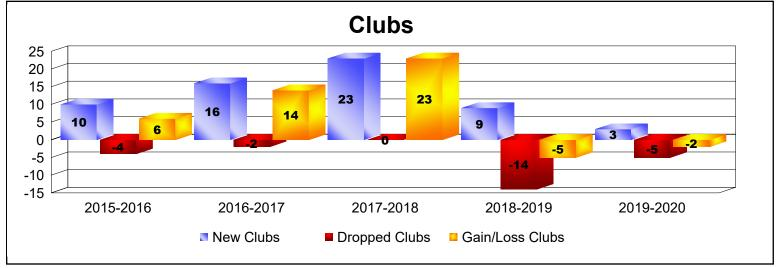
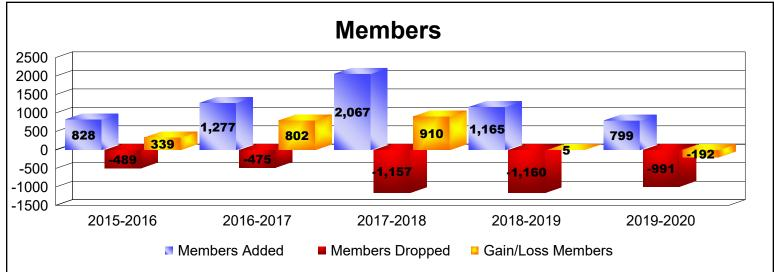
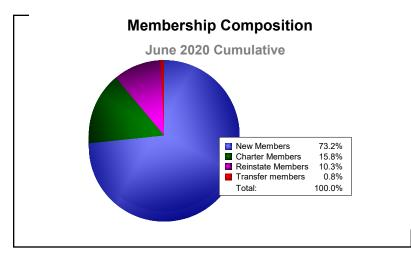
District 318 E

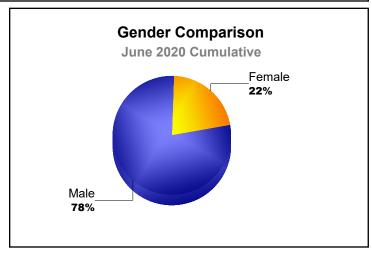
As of June 2020 Cumulative

Year	New Clubs	Dropped Clubs	Gain/ Loss Clubs	New Members	Charter Members	Reinstate Members	Transfer Members	Total Member Added	Total Members Dropped	Gain/ Loss Members
2015-2016	10	-4	6	509	269	43	7	828	-489	339
2016-2017	16	-2	14	826	416	18	17	1277	-475	802
2017-2018	23	0	23	1154	660	243	10	2067	-1157	910
2018-2019	9	-14	-5	820	264	75	6	1165	-1160	5
2019-2020	3	-5	-2	585	126	82	6	799	-991	-192
Average	12	-5	7	779	347	92	9	1227	-854	373









MBR0065 Page 1 of 1 7/7/2020 3:43:18AM